Database Theory VU 181.140, SS 2011

2. Introduction to Datalog

Reinhard Pichler

Institut für Informationssysteme Arbeitsbereich DBAI Technische Universität Wien

15 March, 2011



Outline

- 2.1 Motivation
- 2.2 Datalog Syntax
- 2.3 Restrictions on the Datalog Syntax
- 2.4 Logical Semantics of Datalog
- 2.5 Operational Semantics of Datalog
- 2.6 Datalog with negation
- 2.7 Stratification

Motivation

- SQL, relational algebra, relational calculus (both tuple and domain relational calculus) are "relational complete", i.e., they have the full expressive power of relational algebra.
- But: many interesting queries cannot be formulated in these languages
- Example: no recursive queries (SQL now offers a recursive construct)

Example

- Relation parents (PARENT, CHILD), gives information on the parent-child relationship of a certain group of people.
- Problem: look for all ancestors of a certain person.
- Solution: define relation ANCESTOR(X,Y): X is ancestor of Y by generating one generation after the other (one join and one projection each) and finally merge all generations (union):

```
grandchild(GRANDPARENT, GRANDCHILD) :=

\pi_{1,4}(parents[CHILD = PARENT]parents)

grandgrandchild(GRANDGRANDPARENT,GRANDGRANDCHILD) :=

\pi_{1,4}(parents[CHILD = GRANDPARENT]grandchild)
```

```
ancestor(ANCESTOR,NAME) := parents \cup grandchild \cup grandgrandchild \cup ...
```

. . .

Possible Solution

Use of a programming language with an embedded relational complete query language:

```
begin<br/>result := \{\};<br/>newtuples := parents;<br/>while newtuples \not\subseteq result do<br/>begin<br/>result := result \cup newtuples;<br/>newtuples := \pi_{1,4}(newtuples[2 = 1]parents);<br/>end;<br/>ancestor := result<br/>end.
```

 procedural, needs knowledge of a programming language, leaves little room for query optimization.

Better Solution: Datalog

- Prolog-like logical query language,
- allows recursive queries directly to a database (not procedural)
- Example:
 - compute all ancestors on the basis of the relation parents ancestor(X,Y) :- parents(X,Y). ancestor(X,Z) :- parents(X,Y), ancestor(Y,Z).
 - The successors of a certain person (Hans) are computed by:

```
hans_successor(X) :- parents(hans,X).
hans_successor(X) :- hans_successor(Y), parents(Y,X).
```

• or:

```
ancestor(hans,X)?
```

Datalog - Syntax								
	<datalog_program></datalog_program>	::=	<datalog_rule> <datalog_program><datalog_rule></datalog_rule></datalog_program></datalog_rule>					
	<datalog_rule></datalog_rule>	::=	<head> :- <body></body></head>					
	<head> <body></body></head>		<literal> <literal> <body>, <literal></literal></body></literal></literal>					
	<literal></literal>	::=	<relation_id>(<list_of_args>)</list_of_args></relation_id>					
	<list_of_args></list_of_args>	::=	<term> <list_of_args>, <term></term></list_of_args></term>					
	<term></term>	::=	<symb_const> <symb_var></symb_var></symb_const>					
	<symb_const> <symb_var></symb_var></symb_const>		<number> <lcc> <lcc><string> <ucc> <ucc><string></string></ucc></ucc></string></lcc></lcc></number>					

(lcc = lower_case_character; ucc = upper_case_character)

Restrictions on the Datalog Syntax

<relation_id>:

- name of an existing relation of the database (parents) can be used only in rule bodies
- name of a new relation defined by the datalog program (ancestor)
- has always the same number of arguments.

comparison predicates:

=, <>, <, > are treated like known database relations.

variables:

- each variable that appears in the head of a rule has to be bound in the body
- variables that appear as arguments of comparison predicates must appear in the same body in literals without comparison predicates
- A datalog query is also called datalog program

Logical Semantics of Datalog

We consider

R ... datalog rule of the form $L_0 := L_1, L_2, ..., L_n$, L_i ... literal of the form $p_i(t_1, ..., t_{n_i})$ $x_1, x_2, ..., x_k$ variables in R P ... datalog program with the rules $R_1, R_2, ..., R_m$ We construct

$$R^* = \forall x_1 \forall x_2 \dots \forall x_n ((L_1 \land L_2 \land \dots \land L_n) \Rightarrow L_0).$$

We assign to each datalog program P the (semantically) well-defined formula P^* as follows:

$$P^* = R_1^* \wedge R_2^* \wedge \cdots \wedge R_m^*$$

We consider now

REL ... a relation of the database.

 $\langle t_1, \ldots, t_n \rangle$... a tuple of the relation REL. $rel(t_1, \ldots, t_n)$... a **fact**

 $\mathsf{DB} \ldots$ database with relations $\mathtt{REL}_1, \mathtt{REL}_2, \ldots \mathtt{REL}_k$

We assign to each database relation REL the formula

 $REL^* = conjunction of all facts$

- a relation is an unordered set of tuples
- the assignment $REL \mapsto REL^*$ is therefore not uniquely defined.
- take an arbitrary order (e.g. lexicographical order) since conjunction is commutative.

We assign to each database DB the (semantically) well-defined formula DB^* as follows:

$$DB^* = REL_1^* \land REL_2^* \land \cdots \land REL_k^*.$$

We have:

 DB^* is a conjunction of facts and

 P^* is a conjunction of formulas with implication

Let G be a conjunction of facts and formulas with implication. Then the set **cons(G)** of facts that follow from G is uniquely defined. In other words, we have **cons(G)** = $\{A \mid A \text{ is a fact with } G \models A\}$.

Definition

The semantics of a datalog program P is defined as the function M[P], that assigns to each database DB the set of all facts that follow from the formula " $P^* \wedge DB^*$ "

 $M[P]: DB \rightarrow cons(P^* \wedge DB^*)$

Example

Consider the database DB with relations woman(NAME), man(NAME), parents(PARENT, CHILD) and the datalog program:

grandpa(X,Y) :- man(X), parents(X,Z), parents(Z,Y).

woman (NAME)	man (NAME)	parents (PAREN ⁻	T CHILD)
Grete	Hans	Hans	Linda
Linda	Karl	Grete	Linda
Gerti	Michael	Karl	Michael
		Linda	Michael
		Karl	Gerti
		Linda	Gerti

Let us compute DB^* , P^* and $cons(P^* \wedge DB^*)$:

 $DB^* = REL_1^* \land \cdots \land REL_k^*$ with $REL_i^* = conjunction$ of all facts

DB* = woman(grete) ∧ woman(linda) ∧ woman(gerti) ∧ man(hans) ∧ man(karl) ∧ man(michael) ∧ parents(hans, linda) ∧ parents(grete, linda) ∧ parents(karl, michael) ∧ parents(linda, michael) ∧ parents(karl, gerti) ∧ parents(linda, gerti).

 $P^* = R_1^* \wedge \cdots \wedge R_m^*$ with $R_i^* = \forall x_1 \forall x_2 \dots \forall x_n ((L_1 \wedge \cdots \wedge L_n) \Rightarrow L_0).$

 $P^* = orall X orall Y orall Z : ((man(X) \land parents(X, Z) \land parents(Z, Y)) \Rightarrow grandpa(X, Y)).$

The new facts in $cons(P^* \wedge DB^*)$:

grandpa(hans,michael), grandpa(hans,gerti).

The datalog program P with

P = grandpa(X,Y) :- man(X), parents(X,Z), parents(Z,Y)

defines a new relation grandpa with the following tuples:

Operational Semantics of Datalog

- Datalog rules are seen as inference rules,
- a fact that appears in the head of a rule can be deduced, if the facts in the body of the rule can be deduced.

Example:

the following fact can be deduced:

siblings(michael,gerti)

Rules with variables

- A rule R with variables represents all variable-free rules we get from R by substituting the variables with the constant symbols.
- The constant symbols are taken from the database *DB* and the program *P*.
- A variable-free rule resulting form such a substitution is called ground instance of R with respect to P and DB
- We write *Ground*(*R*, *P*, *DB*) to denote the set of all ground instances over *P* and *DB* of *R*.

Example:

Compute all relations between siblings with the following rule:

siblings(Y,Z) : - parents(X,Y), parents(X,Z), Y <> Z.

All 6^3 ground instances of this rule with respect to P and DB from above are (Note that there are 6 constant symbols: {grete, linda, gerti, hans, michael, karl}):

Idea: execution of a datalog program *P* to a database *DB*: iterative deduction of facts until saturation is reached (fixpoint) Idea: execution of a datalog program *P* to a database *DB*: iterative deduction of facts until saturation is reached (fixpoint)

Formalization: define a fixpoint operator

• define Operator $T_P(DB)$: augments DB with all facts, that can be deduced in one step by applying the rules from P to DB.

$$T_P(DB) = DB \cup \bigcup_{R \in P} \{L_0 \mid L_0 := L_1, \dots, L_n \in Ground(R; P, DB),$$

 $L_1, \dots, L_n \in DB\}$

 T_P is called the immediate consequence operator.

Idea: execution of a datalog program *P* to a database *DB*: iterative deduction of facts until saturation is reached (fixpoint)

Formalization: define a fixpoint operator

- define Operator $T_P(DB)$: augments DB with all facts, that can be deduced in one step by applying the rules from P to DB.
- $T_P^i(DB) = T_P(T_P^{i-1}(DB))$ iterated application of T_P .

$$T_P(DB) = DB \cup \bigcup_{R \in P} \{L_0 \mid L_0 := L_1, \dots, L_n \in Ground(R; P, DB), L_1, \dots, L_n \in DB\}$$

 T_P is called the immediate consequence operator.

$T_P^0(DB) = DB$

$$T_P^0(DB) = DB$$

$$T_P^1(DB) = T_P(T_P^0(DB)) = T_P(DB)$$

$$= DB \cup \bigcup_{R \in P} \{L_0 \mid L_0 : -L_1, \dots, L_n \in Ground(R; P, DB), L_1, \dots, L_n \in DB\}$$

$$T_P^0(DB) = DB$$

$$T_P^1(DB) = T_P(T_P^0(DB)) = T_P(DB)$$

$$= DB \cup \bigcup_{R \in P} \{L_0 \mid L_0 : -L_1, \dots, L_n \in Ground(R; P, DB), L_1, \dots, L_n \in DB\}$$

$$T_P^2(DB) = T_P(T_P^1(DB)) = T_P(T_P(DB))$$

...

$$\begin{array}{rcl} T_P^0(DB) &=& DB \\ T_P^1(DB) &=& T_P(T_P^0(DB)) = T_P(DB) \\ &=& DB \cup \bigcup_{R \in P} \{L_0 \mid L_0 : -L_1, \dots, L_n \in Ground(R; P, DB), \\ && L_1, \dots, L_n \in DB \} \\ T_P^2(DB) &=& T_P(T_P^1(DB)) = T_P(T_P(DB)) \\ &\cdots &\cdots \\ T_P^i(DB) &=& T_P(T_P^{i-1}(DB)) = T_P(\dots T_P(DB)) \\ &\cdots &\cdots \end{array}$$

Properties of $T_P(DB)$

The set of facts is monotonically increasing e.g.

 $T_P^i(DB) \subseteq T_P^{i+1}(DB)$

- the sequence $\langle T_P^i(DB) \rangle$ converges finitely: there is *n* with $T_P^m(DB) = T_P^n(DB)$ for all $m \ge n$.
- $T_P^{\omega}(DB)$... set of facts, to which $\langle T_P^i(DB) \rangle$ converges is the result of the application of P to DB.
- The operational semantics of a datalog program P assigns to each database DB the set of facts $T_P^{\omega}(DB)$:

 $O[P]: DB \rightarrow T^{\omega}_{P}(DB).$

It holds that:

$$M[P](DB) = cons(P^* \wedge DB^*) = O[P](DB) = T_P^{\omega}(DB).$$

Algorithm: INFER

INPUT: datalog program *P*, database *DB* **OUTPUT**: $T_P^{\omega}(DB)$ (= $cons(P^* \land DB^*)$)

STEP 1.
$$GP := \bigcup_{R \in P} Ground(R; P, DB),$$

(* GP ... set of all ground instances *)STEP 2. $OLD := \{\}; NEW := DB;$ STEP 3. while $NEW \neq OLD$ do begin
 $OLD := NEW; NEW := ComputeTP(OLD);$
end;

STEP 4. output OLD.

Subroutine ComputeTP

INPUT: Set of facts OLD**OUTPUT**: $T_P(OLD)$

> STEP 1. F := OLD; STEP 2. for each rule $L_0 := -L_1, \dots, L_n$ in GP do if $L_1, \dots, L_n \in OLD$ then $F := F \cup \{L_0\}$; STEP 3. return F;

Example

Apply the following program P to calculate all ancestors of the above given database DB.

```
ancestor(X,Y) :- parents(X,Y).
ancestor(X,Z) :- parents(X,Y), ancestor(Y,Z).
```

```
Step 1. (INFER) build GP
GP = \{ ancestor(grete,grete) :- parents(grete,grete), ancestor(grete,linda) :- parents(grete,linda), ...,
ancestor(grete,grete) :- parents(grete,grete), ancestor(grete,grete) :- parents(grete,grete), ancestor(grete,grete) :- parents(grete,linda), ancestor(linda,grete), ... \}.
(There are <math>6^2 + 6^3 = 252 ground instances. )
```

Step 2. OLD := {}, WLW := DD,
Step 3.
$$OLD \neq NEW$$

Cycle 1: $OLD := DB, NEW := TP(OLD) = TP(DB)$
 $TP(OLD) = OLD \cup \{ \texttt{ancestor}(A, B) \mid \texttt{parents}(A, B) \in DB \};$
Cycle 2: $OLD := TP(DB), NEW := TP(OLD) = TP(TP(DB))$
 $TP(OLD) =$
 $OLD \cup \{ \texttt{ancestor}(\texttt{hans}, \texttt{michael}), \texttt{ancestor}(\texttt{hans}, \texttt{gerti}),$
 $\texttt{ancestor}(\texttt{grete}, \texttt{michael}), \texttt{ancestor}(\texttt{grete}, \texttt{gerti}) \}.$
Cycle 3: $TP(OLD) = OLD$, there are no new facts

Step 4. Output of *OLD*.

Stop 2 O(D) - 1 NFW - DR.

The result corresponds to the extension of DB with the new table ancestor

parents	(PARENT	CHILD)	ancestor	(ANCESTOR	NAME)
	Hans	Linda		Hans	Linda
	Grete	Linda		Grete	Linda
	Karl	Michael		Karl	Michael
	Linda	Michael		Linda	Michael
	Karl	Gerti		Karl	Gerti
	Linda	Gerti		Linda	Gerti
				Hans	Michael
				Hans	Gerti
				Grete	Michael
				Grete	Gerti

Datalog with negation

- Without negation, datalog is not relational complete because set difference (R S) cannot be expressed.
- We introduce the negation (**non**) in bodies of rules.
- Restriction on the application of the negation:
 - A relation R must not be defined on the basis of its negation.
- Check for this constraint: with graph-theoretic methods.

Graph representation

Let P be a datalog program with negated literals in the body of rules

Definition: dependency graph

DEP(P) is defined as the directed graph, with:

- nodes ... predicates (predicate symbols) p in P,
- edges ... p → q, if there exists a rule in P where p is the head atom and q appears in the body.

Mark an edge $p \rightarrow q$ of DEP(P) with a star "*", if q in the body is negated.

Definition

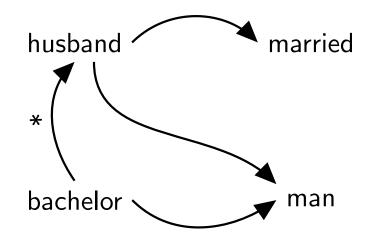
An extended datalog program P with negation is called valid if the graph DEP(P) has no directed cycle that contains an edge marked with "*".

Such programs are called **stratified**, since they can be divided into strata with respect to the negation.

Example

The following program P with the rules:

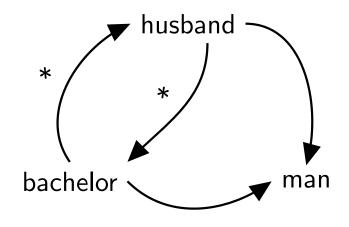
husband(X) :- man(X), married(X). bachelor(X) :- man(X), non husband(X).



is stratified.

The program P with the rules:

```
husband(X) :- man(X), non bachelor(X).
bachelor(X) :- man(X), non husband(X).
```



is not stratified.

Stratification

Definition

A stratum is composed by the maximal set of predicates for which the following holds:

- 1 if a predicate p appears in the head of a rule, that contains a negated predicate q in the body, then p is in a higher stratum than q.
- if a predicate p appears in the head of a rule, that contains an unnegated (positive) predicate q in the body, then p is in a stratum at least as high as q.

Algorithm

INPUT: A set of datalog rules.

OUTPUT: the decision whether the program is stratified and the classification of the predicates into strata.

METHOD:

1 initialize the strata for all predicates with 1.

2 do for all rules *R* with predicate *p* in the head:

if (i) the body of *R* contains a negated predicate *q*,
(ii) the stratum of *p* is *i*, and

(iii) the stratum of q is j with $i \leq j$, then set i := j + 1.

if (i) the body of R contains an unnegated predicate q,
 (ii) the stratum of p is i, and

(iii) the stratum of q is j with i < j, then set i := j.

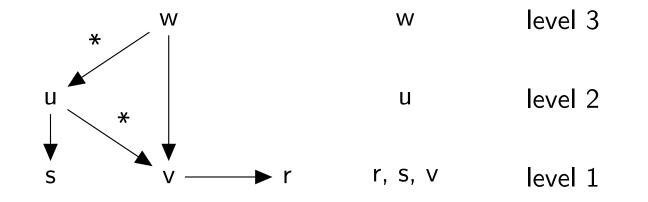
until:

- status is stable \Rightarrow program is stratified.
- stratum $n \ge \#$ predicates \Rightarrow not stratified.

Example

Consider R, S relations of the database DB, P:

v(X,Y) :- r(X,X), r(Y,Y). u(X,Y) :- s(X,Y), s(Y,Z), non v(X,Y). w(X,Y) :- non u(X,Y), v(Y,X).



Semantics of datalog with negation

- Note: when calculating the strata of a datalog program with negation the following holds:
 - Step 1: computation of all relations of the first stratum.
 - Step *i*: computation of all relations that belong to stratum *i*.
 - \Rightarrow the relations computed in step i 1 are known in step i.

Semantics of datalog with negation is therefore uniquely defined.

Computation of P from the last example above:

Step 1: compute V from R
Step 2: compute U from S and V
Step 3: compute W from U and V

Properties of datalog with negation

- Datalog with negation is relational complete:
 - The difference D = R S of two (e.g. binary) relations R and S:

d(X,Y) := r(X,Y), non s(X,Y).

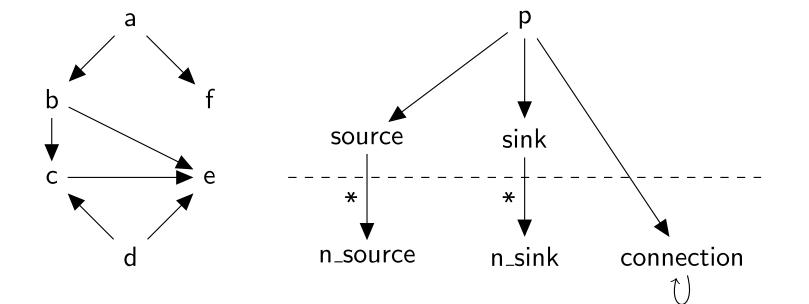
syntactical restrictions of datalog with negation:

all variables that appear in the body within a negated literal must also appear in a positive (unnegated) literal

Example

Let DB be a database that contains information on graphs, with relations v(X), saying X is a node and e(X,Y) saying there is an edge from X to Y. Write a datalog program that computes all pairs of nodes (X,Y), where X is a source, Y is a sink and X is connected to Y.

```
p(X,Y) := source(X), sink(Y), connection(X,Y).
connection(X,X) := v(X).
connection(X,Y) := e(X,Z), connection(Z,Y).
n_source(X) := e(Y,X).
source(X) := v(X), non n_source(X).
n_sink(X) := e(X,Y).
sink(X) := v(X), non n_sink(X).
```



Learning objectives

- Motivation for Datalog (recursive queries)
- Syntax of Datalog
- Semantics of Datalog:
 - logical semantics,
 - operational semantics.
- Datalog with negation:
 - the need for negation,
 - the notions of dependency graph and stratification,
 - semantics of Datalog with negation.